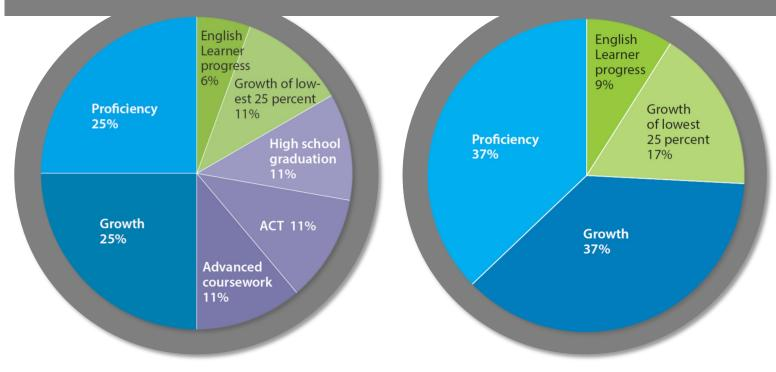
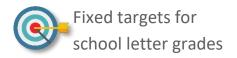
# **Utah School Accountability**

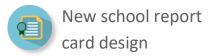
Increased Focus on Equity, College and Career Readiness, and Our Lowest Performing Students



**High School Indicators** 

Elementary and Middle School Indicators







## How Can Accountability Inform Planning, Systems, and Instructional Decisions?

- Are we preparing elementary students for high school and postsecondary success?
- How can the school report card be used to drive meaningful change and school improvement?
- How can we provide equitable access to rigorous instruction for all students?

Note: No school letter grades were assigned for 2017-2018.

# UTAH ACCOUNTABILITY INDICATORS

#### **INDICATORS FOR ALL SCHOOLS**

#### Proficiency – Student performance on statewide assessments

- Single-year academic proficiency points are awarded for the percentage of students who score proficient or above on a statewide assessment.
- Measures student mastery of grade level standards in Language Arts, Math, and Science.
- 2018-2019 Proficiency is based on RISE assessment for grades 3-8 and Utah Aspire Plus for grades 9 & 10.

#### Growth - Student improvement over the course of the school year

- Improvement and growth from prior years points are awarded based on students making gains and closing achievement gaps in Language Arts, Math, and Science. Growth is further explained in this <u>video</u>.
- 2018-2019 Growth for accountability will compare 2017-2018 SAGE performance to 2018-2019 RISE performance for grades 3-8 and Utah Aspire Plus for grades 9 and 10.

#### English Learner Progress – EL progress toward English language fluency

- Based on students demonstrating adequate progress toward being fluent in English or reaching English proficiency on the WIDA ACCESS assessment of academic language.
- Measures Academic Language in the areas of speaking, writing, listening, and reading.

#### **Growth of the lowest 25% - Academic improvement for our lowest performing students**

- Improvement and grow from prior years points are awarded based on the lowest performing 25% of students making adequate growth toward becoming proficient.
- 2018-2019 Growth for accountability will compare 2017-2018 SAGE performance to 2018-2019 RISE performance in grades 3-8 and Utah Aspire Plus for grades 9 and 10.

#### Self-Reported Indicators - Schools may report up to two measures of effectiveness of their choice

- Provides an opportunity for schools to share what they are doing to support students in their school.
- These indicators are not scored they do not count toward a school's overall rating but appear on the school's report card.
- Schools can report implementation and effectiveness of school-level practices, student factors, teacher factors, instructional practices, parent and family engagement, and equitable educational opportunities.

### ADDITIONAL INDICATORS FOR HIGH SCHOOLS

#### High School Graduation – Successfully completing high school

- Percentage of students graduating within four years.
- 10% of points for graduation may be awarded for students who graduate within 5 years.

#### **ACT – College Readiness for all students**

- Percentage of students earning an ACT overall composite score of 18 or higher.
- Based on the 11<sup>th</sup> grade statewide assessment of ACT score.

### Advanced Coursework – Student access to college and career readiness courses in high school

• Percentage of students who earn a C or better in advanced placement, concurrent enrollment, and international baccalaureate courses, or who complete a career or technical education (CTE) pathway.